Get started with your

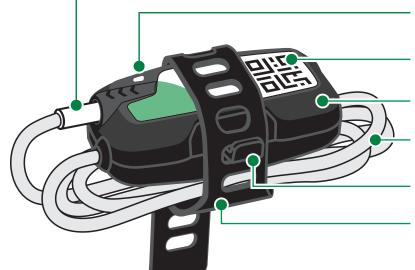
SmartRock™or SmartRock™Plus

sensors in these easy steps

Remove the temperature probe from the sensor to activate



Add the sensor to your project by scanning the QR Code



Temperature Probe Remove to Activate

**LED Indicator** 

**QR** Code

**Transmitter** 

**Sensor Cable** 

**Installation Hook** 

**Installation Strap** 



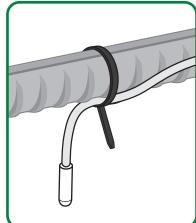
Assign the sensor a name in the mobile app and on it's label



Install the transmitter on rebar no more than 2 inches (5cm) from concrete surface



Pull strap tight over the installation hook and fold remaining strap over



6 Secure the cable and temperature probe below the rebar

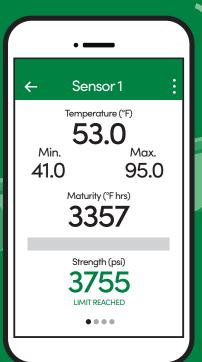


Pour concrete and monitor results in the mobile app or remotely with SmartHub™

## SmartRock<sup>TM</sup>

The World's #1 Wireless Concrete Sensor

Need more sensors? Please contact us at: sales@giatec.ca or +1 877-497-6278





! Have you updated your app?

Download the SmartRock™ or SmartRock™ Plus mobile app for iOS or Android Have questions?

Contact us at support@giatec.ca +1 877-497-6278